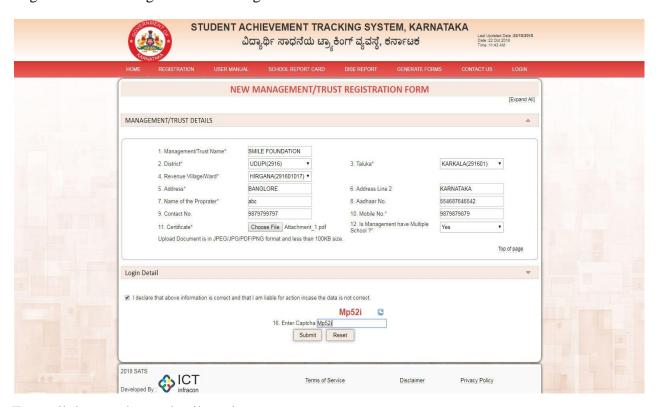
Trust or Management Registration

To register for Trustee or management of the relevant school

Load SATS URL: http://sts.karnataka.gov.in/

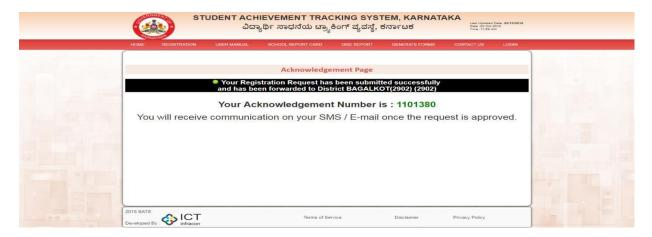
Click on STS Login

Registration → Management/Trust Registration



Enter all the mandatory details and

Click on Submit to register, Registration acknowledgement page will be displayed.



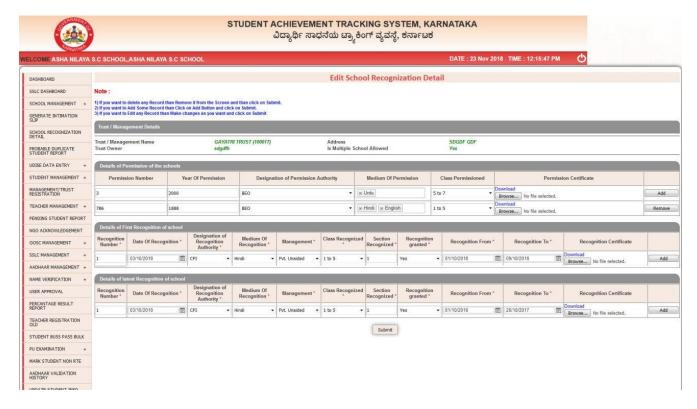
School Recognition detail

To view the school recognition details

Login as School

Click on Menu "School Recognition details"

And update the Recognition details and click on submit button



After submit

School Recognition Detail Updated Successfully

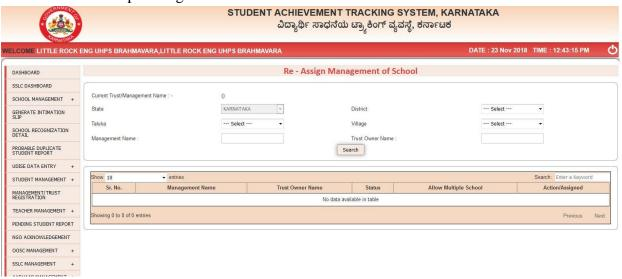
"School Recognition details updated successfully" message will be displayed

Re-Assign Management of School

To re-assign management of school

Login as school

Select Menu "Remap Management with School"



Select District/Taluka/Village Click on search



Click on Assign button to map a management to school.

School Recognition

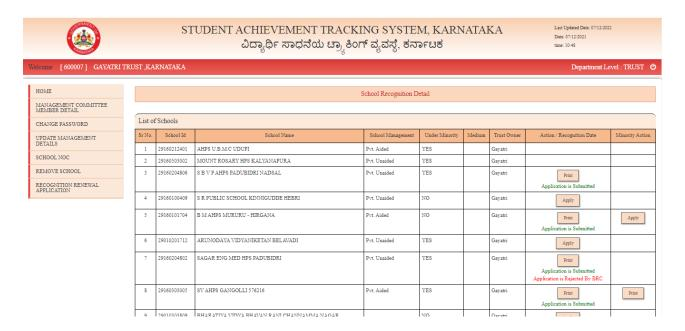
To Apply for School recognition or renewal

Login as School (for first Recognition) or school management (for Recognition Renewal) in the "shikshana kirana" portal management login

SHIKSHAN	NA KIRANA		SCHOOLS	SERVICES
DEPARTMENT LOGIN	MANAGEMENT LOGIN	NEW SCHOOL APPLICANT LOGIN	USER MANUALS	
		MANAGEMENT LOGIN		
		Username		
		Password		
		07849		
		LOGIN		
		RESET		

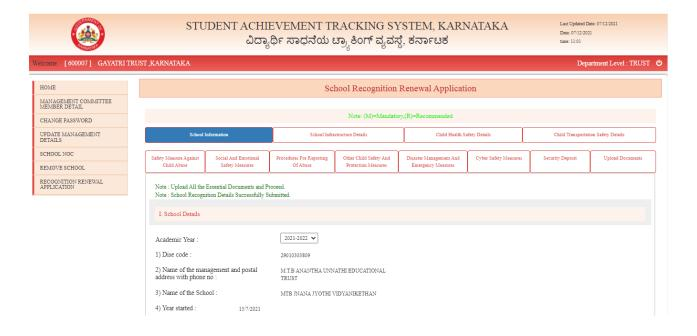
After login as school management for Recognition Renewal

Click on "Apply button"



After clicking on Apply button

- The following screen will be displayed, Update the details and submit each tab.
- Upload all the necessary documents



After updating the documents, check the declaration box and click on "Submit this page" button



After Submit the print receipt will appear

